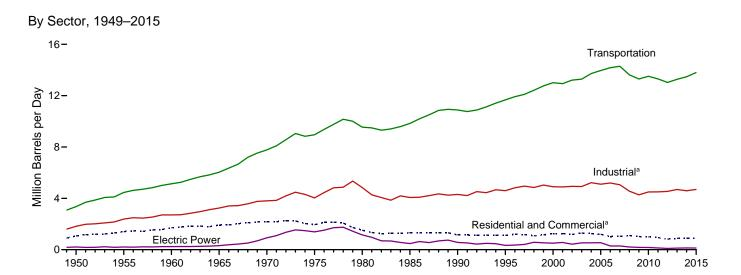
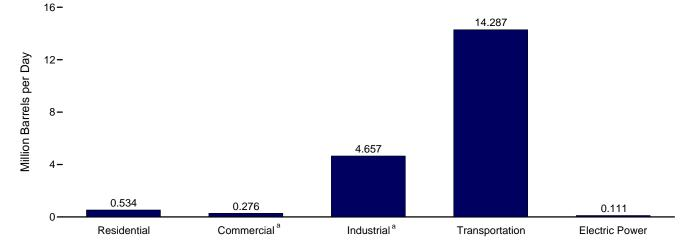
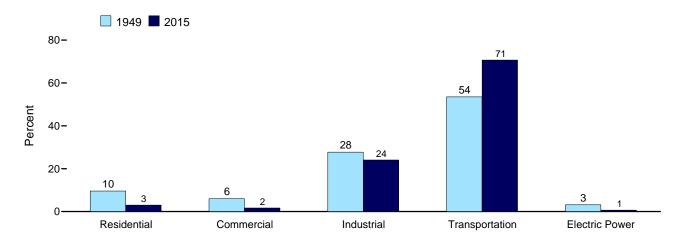
Figure 3.7 Petroleum Consumption by Sector



By Sector, September 2016



Sector Shares 1949 and 2015



^a Includes combined-heat-and-power plants and a small number of electricity-only plants.

Web Page: http://www.eia.gov/totalenergy/data/monthly/#petroleum. Sources: Tables 3.7a-3.7c.